Courses or course sequences addressing Reasoning in the Social Sciences (RSS) must meet a majority of the student learning outcomes (SLOs). During the Spring 2021 semester, Virginia Tech offered 120 Pathways courses that included the Core Concept of RSS.

	Overall
Pathways Sections Offering RSS	236
Pathways Sections Reporting RSS Data ²	133 (56%)
Pathways Sections Included in Analyses ³	86 (34%)
Enrollment in Sections Offering RSS*	12,982
Enrollment in Sections Included in Analyses*	6,255 (48%)

^{*} Values include students who may be enrolled and/or assessed in multiple Pathways courses.

Table 1: Competency Levels per SLO for RSS

	Included Include in in	Sections Students	Sections Students Percentage of Stu		entage of Stud	dents
		in	in	Below Competent	Competent	Above Competent
SLO 1: Identify fundamental concepts of the social sciences.	66	3,298	7% (n=239)	28% (<i>n</i> =914)	65% (<i>n</i> =2,145)	
SLO 2: Analyze human behavior, social institutions, and/or patterns of culture using theories and methods of the social sciences.	72	3,255	8% (<i>n</i> =249)	33% (<i>n</i> =1,080)	59% (<i>n</i> =1,926)	
SLO 3: Identify interconnections among and differences between social institutions, groups, and individuals.	44	2,360	11% (n=265)	39% (<i>n</i> =924)	50% (<i>n</i> =1,171)	
SLO 4: Analyze the ways in which values and beliefs relate to human behavior and social relationships.	40	1,388	7% (<i>n</i> =96)	30% (n=422)	63% (<i>n</i> =870)	

¹ Pathways assessment data collection was suspended for Fall 2020 due to the COVID-19 pandemic. Consequently, only data from the Spring 2021 semester are included in this report.

² 20 sections (15%) were missing data for one or more required SLOs; 113 sections (85%) provided complete data.

³ Data from 71 sections (53%) were fully included; 15 sections (11%) were partially included; 47 sections (35%) were excluded.

SLO 1: Identify fundamental concepts of the social sciences.

	Total Sections Included in Analyses of SLO 1
Pathways Sections Offering SLO 1	195
Pathways Sections Reporting Data	97 (50%)
Pathways Sections Included in Analyses	66* (34%)
Enrollment in Sections Offering RSS 1**	11,975
Students Included in Analyses**	3,298 (28%)

^{*} Data from 31 sections were excluded.

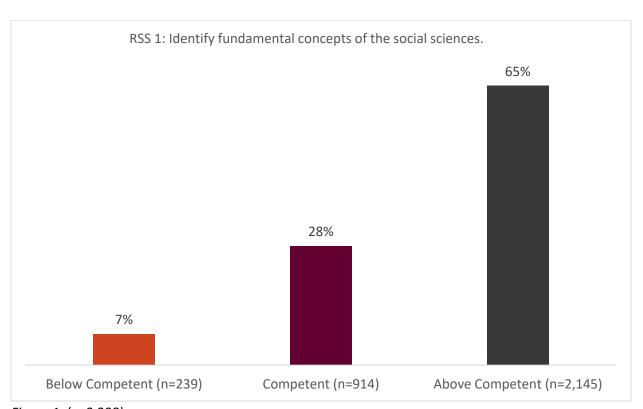


Figure 1. (n=3,298)

^{**} Values include students who may be enrolled and/or assessed in multiple Pathways courses.

SLO 2: Analyze human behavior, social institutions, and/or patterns of culture using theories and methods of the social sciences.

	Total Sections Included in Analyses of SLO 2
Pathways Sections Offering SLO 2	205
Pathways Sections Reporting Data	104 (51%)
Pathways Sections Included in Analyses	72* (35%)
Enrollment in Sections Offering RSS 2**	12,053
Students Included in Analyses**	3,255 (27%)

^{*} Data from 32 sections were excluded.

^{**} Values include students who may be enrolled and/or assessed in multiple Pathways courses.

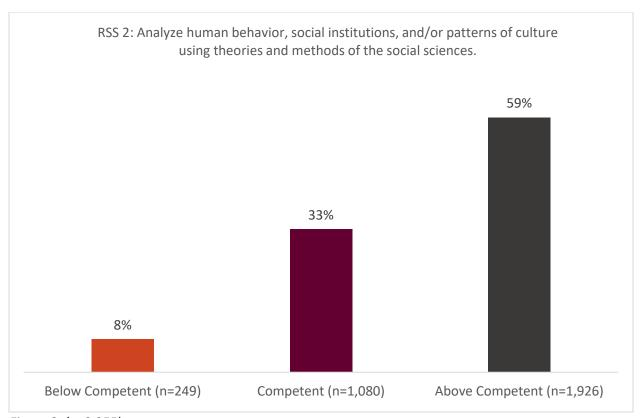


Figure 2. (n=3,255)

SLO 3: Identify interconnections among and differences between social institutions, groups, and individuals.

individuals.	
	Total Sections Included in Analyses of SLO 3
Pathways Sections Offering SLO 3	182
Pathways Sections Reporting Data	69 (38%)
Pathways Sections Included in Analyses	44* (24%)
Enrollment in Sections Offering RSS 3**	9,546
Students Included in Analyses**	2,360 (25%)

^{*} Data from 25 sections were excluded.

^{**} Values include students who may be enrolled and/or assessed in multiple Pathways courses.

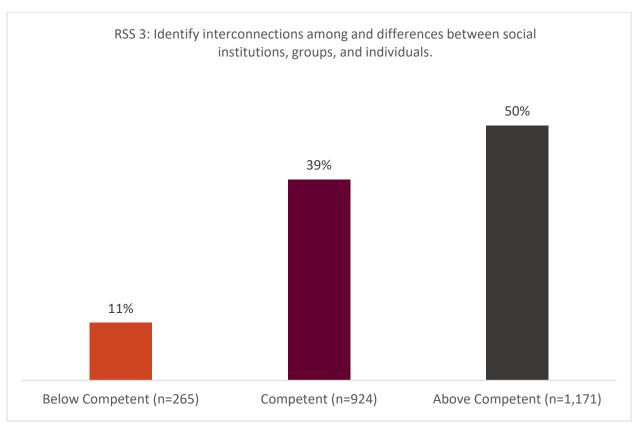


Figure 3. (n=2,360)

SLO 4: Analyze the ways in which values and beliefs relate to human behavior and social relationships.

	Total Sections Included in Analyses of SLO 4
Pathways Sections Offering SLO 4	128
Pathways Sections Reporting Data	62 (48%)
Pathways Sections Included in Analyses	40* (31%)
Enrollment in Sections Offering RSS 4**	6,372
Students Included in Analyses**	1,388 (22%)

^{*} Data from 22 sections were excluded.

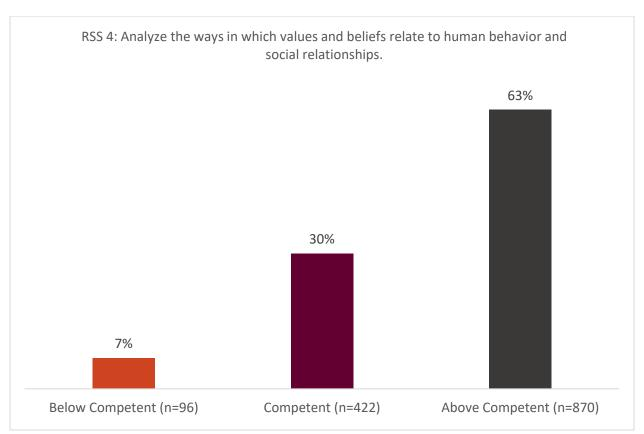


Figure 4. (n=1,388)

^{**} Values include students who may be enrolled and/or assessed in multiple Pathways courses.