Courses or course sequences addressing Reasoning in the Natural Sciences (RNS) must meet a majority of the student learning outcomes (SLOs). During the Fall 2019 semester, Virginia Tech offered 37 Pathways courses that included the Core Concept of RNS.

	Overall
Pathways Sections Offering RNS	348
Pathways Sections Reporting RNS Data <sup>2</sup>	337 (97%)
Pathways Sections Included in Analyses <sup>3</sup>	335 (96%)
Enrollment in Sections Offering RNS*	17,706
Enrollment in Sections Included in Analyses*	16,762 (95%)

<sup>\*</sup> Values include students who may be enrolled and/or assessed in multiple Pathways courses.

Table 1: Competency Levels per SLO for RNS

, , , , , ,	Sections Stu	ded Included in	Percentage of Students		
	Included in Analyses*		Below Competent	Competent	Above Competent
SLO 1: Explain the foundational knowledge of a particular scientific discipline.	260	8,433	24% (n=1,982)	32% (n=2,714)	44% (n=3,737)
SLO 2: Apply principles and techniques of scientific inquiry.	246	7,301	26% (n=1,866)	34% ( <i>n</i> =2,450)	41% ( <i>n</i> =2,985)
SLO 3: Evaluate the credibility and the use/misuse of scientific information.	164	1,745	18% (n=311)	41% ( <i>n</i> =718)	41% ( <i>n</i> =716)
SLO 4: Analyze the reciprocal impact of science and society.	181	7,233	7% (n=541)	12% (n=888)	80% ( <i>n</i> =5,804)

<sup>\*</sup> Includes sections required to report data for a specific outcome and additional sections reporting data.

<sup>&</sup>lt;sup>1</sup> Pathways assessment data collection was suspended for Spring 2020 due to the COVID-19 pandemic. Consequently, only data from the Fall 2019 semester are included in this report.

<sup>&</sup>lt;sup>2</sup> Four sections (1%) were missing data for one or more required SLOs; 333 sections (99%) provided complete data.

<sup>&</sup>lt;sup>3</sup> Data from 260 sections (77%) were fully included; 75 sections (22%) were partially included; 2 sections (<1%) were excluded.

SLO 1: Explain the foundational knowledge of a particular scientific discipline.

	Sections Required to Report Data for SLO 1	Additional RNS Sections Reporting Data for SLO 1	Total Sections Included in Analyses of SLO 1
Pathways Sections Offering SLO 1	346	N/A	346
Pathways Sections Reporting Data	336 (97%)	N/A	336 (97%)
Pathways Sections Included in Analyses	260* (75%)	N/A	260 (75%)
Enrollment in Sections Offering RNS 1**	17,520	N/A	17,520
Students Included in Analyses**	8,433 (48%)	N/A	8,433 (48%)

<sup>\*</sup> Data from 76 sections were excluded.

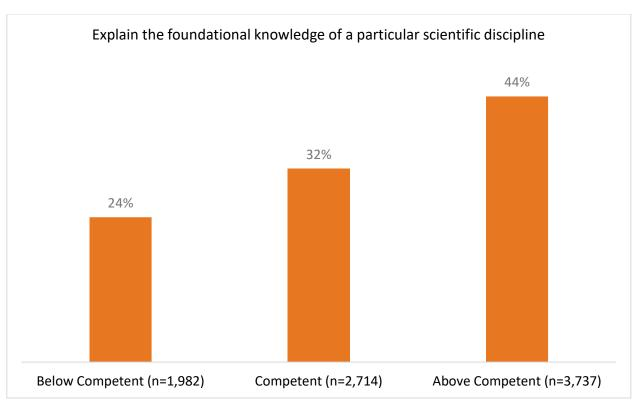


Figure 1. (n=8,433)

<sup>\*\*</sup> Values include students who may be enrolled and/or assessed in multiple Pathways courses.

SLO 2: Apply principles and techniques of scientific inquiry.

	Sections Required to Report Data for SLO 2	Additional RNS Sections Reporting Data for SLO 2	Total Sections Included in Analyses of SLO 2
Pathways Sections Offering SLO 2	335	N/A	335
Pathways Sections Reporting Data	323 (96%)	N/A	323 (96%)
Pathways Sections Included in Analyses	246* (73%)	N/A	246 (73%)
Enrollment in Sections Offering RNS 2**	16,688	N/A	16,688
Students Included in Analyses**	7,301 (44%)	N/A	7,301 (44%)

<sup>\*</sup> Data from 77 sections were excluded.

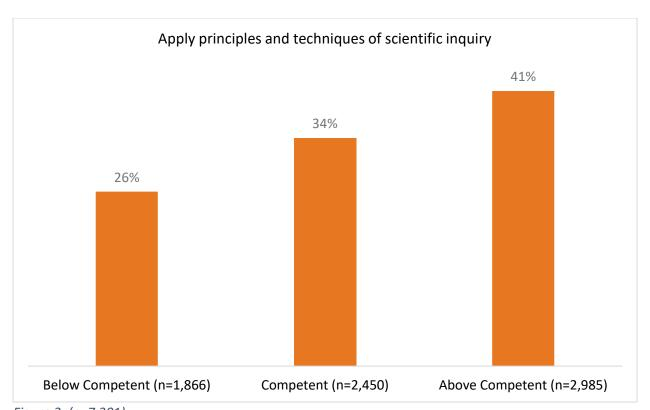


Figure 2. (n=7,301)

<sup>\*\*</sup> Values include students who may be enrolled and/or assessed in multiple Pathways courses.

SLO 3: Evaluate the credibility and the use/misuse of scientific information.

	Sections Required to Report Data for SLO 3	Additional RNS Sections Reporting Data for SLO 3	Total Sections Included in Analyses of SLO 3
Pathways Sections Offering SLO 3	176	2	178
Pathways Sections Reporting Data	164	2	166
	(93%)	(100%)	(93%)
Pathways Sections Included in Analyses	162*	2	164
	(92%)	(100%)	(92%)
Enrollment in Sections Offering RNS 3**	7,685	303	7,988
Students Included in Analyses**	1,695	50	1,745
	(22%)	(17%)	(22%)

<sup>\*</sup> Data from 2 sections were excluded.

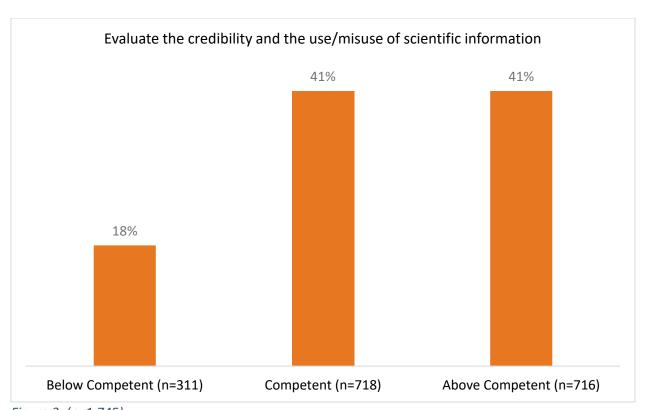


Figure 3. (n=1,745)

<sup>\*\*</sup> Values include students who may be enrolled and/or assessed in multiple Pathways courses.

SLO 4: Analyze the reciprocal impact of science and society.

	Sections Required to Report Data for SLO 4	Additional RNS Sections Reporting Data for SLO 4	Total Sections Included in Analyses of SLO 4
Pathways Sections Offering SLO 4	188	1	189
Pathways Sections Reporting Data	181	1	182
	(96%)	(100%)	(96%)
Pathways Sections Included in Analyses	180*	1	181
	(96%)	(100%)	(96%)
Enrollment in Sections Offering RNS 4**	11,317	15	11,332
Students Included in Analyses**	7,218	15	7,233
	(64%)	(100%)	(64%)

<sup>\*</sup> Data from 1 section were excluded.

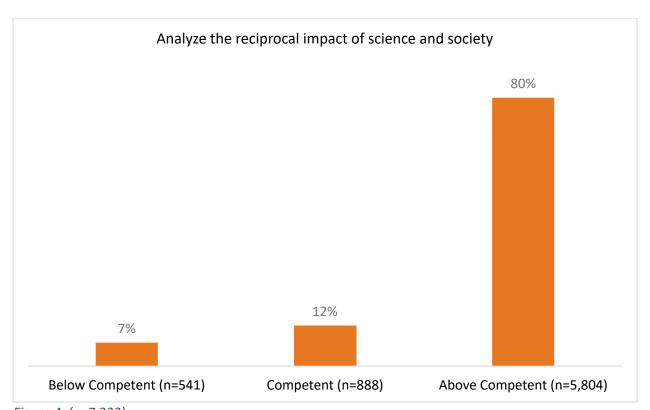


Figure 4. (n=7,233)

<sup>\*\*</sup> Values include students who may be enrolled and/or assessed in multiple Pathways courses.