Courses or course sequences addressing Critical Thinking in the Humanities (CTH) must meet a majority of the student learning outcomes (SLOs). During the Spring 2021 semester, Virginia Tech offered 115 Pathways courses that included the Core Concept of CTH.

	Overall
Pathways Sections Offering CTH	217
Pathways Sections Reporting CTH Data ²	100 (46%)
Pathways Sections Included in Analyses ³	78 (36%)
Enrollment in Sections Offering CTH*	6,872
Enrollment in Sections Included in Analyses*	1,873 (27%)

^{*} Values include students who may be enrolled and/or assessed in multiple Pathways courses.

Table 1: Competency Levels per SLO for CTH

	Sections Students Included Included in in Analyses Analyses	Percentage of Students			
		in	Below Competent	Competent	Above Competent
SLO 1: Identify fundamental concepts of the humanities.	54	1,157	9% (n=101)	42% (n=491)	49% (<i>n</i> =565)
SLO 2: Analyze texts and other created artifacts using theories and methods of the humanities.	58	1,384	11% (<i>n</i> =150)	44% (n=605)	45% (<i>n</i> =629)
SLO 3: Interpret texts and other created artifacts within multiple historical, intellectual, and cultural contexts.	46	1,260	10% (n=122)	48% (n=610)	42% (n=528)
SLO 4: Synthesize multiple complex sources and create a coherent narrative or argument.	47	1,005	11% (n=115)	50% (<i>n</i> =504)	38% (n=386)

¹ Pathways assessment data collection was suspended for Fall 2020 due to the COVID-19 pandemic. Consequently, only data from the Spring 2021 semester are included in this report.

² 25 sections (25%) were missing data for one or more required SLOs; 75 sections (75%) provided complete data.

³ Data from 71 sections (71%) were fully included; 7 sections (7%) were partially included; 22 sections (22%) were excluded.

SLO 1: Identify fundamental concepts of the humanities.

1. Identity fundamental concepts of the numbers.	Total Sections Included in Analyses of SLO 1
Pathways Sections Offering SLO 1	191
Pathways Sections Reporting Data	70 (37%)
Pathways Sections Included in Analyses	54* (28%)
Enrollment in Sections Offering CTH 1**	6,211
Students Included in Analyses**	1,157 (19%)

^{*} Data from 16 sections were excluded.

^{**} Values include students who may be enrolled and/or assessed in multiple Pathways courses.

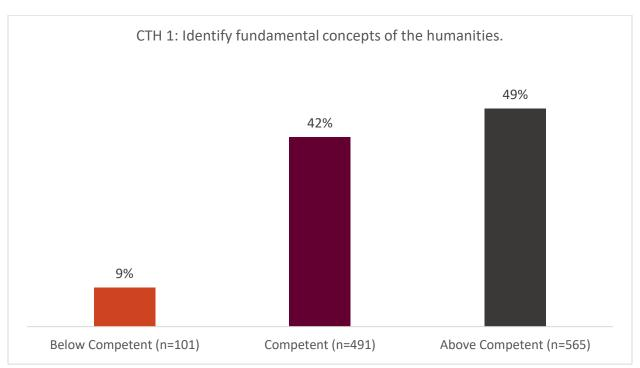


Figure 1. (n=1,157)

SLO 2: Analyze texts and other created artifacts using theories and methods of the humanities.

	Total Sections Included in Analyses of SLO 2
Pathways Sections Offering SLO 2	194
Pathways Sections Reporting Data	71 (37%)
Pathways Sections Included in Analyses	58* (30%)
Enrollment in Sections Offering CTH 2**	6,112
Students Included in Analyses**	1,384 (23%)

^{*} Data from 13 sections were excluded.

^{**} Values include students who may be enrolled and/or assessed in multiple Pathways courses.

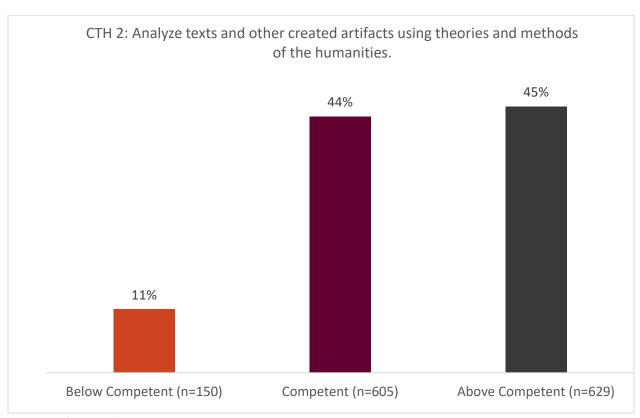


Figure 2. (n=1,384)

SLO 3: Interpret texts and other created artifacts within multiple historical, intellectual, and cultural contexts.

contexts.		
	Total Sections Included in Analyses of SLO 3	
Pathways Sections Offering SLO 3	134	
Pathways Sections Reporting Data	59 (44%)	
Pathways Sections Included in Analyses	46* (34%)	
Enrollment in Sections Offering CTH 3**	4,965	
Students Included in Analyses**	1,260 (25%)	

^{*} Data from 13 sections were excluded.

^{**} Values include students who may be enrolled and/or assessed in multiple Pathways courses.

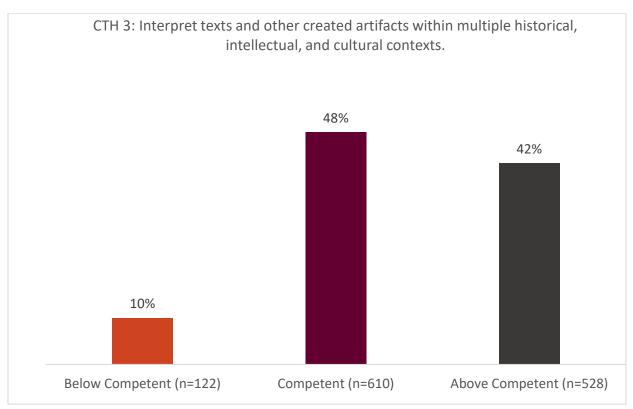


Figure 3. (n=1,260)

SLO 4: Synthesize multiple complex sources and create a coherent narrative or argument.

	Total Sections Included in Analyses of SLO 4
Pathways Sections Offering SLO 4	147
Pathways Sections Reporting Data	56 (38%)
Pathways Sections Included in Analyses	47* (32%)
Enrollment in Sections Offering CTH 4**	3,841
Students Included in Analyses**	1,006 (26%)

^{*} Data from 9 sections were excluded.

^{**} Values include students who may be enrolled and/or assessed in multiple Pathways courses.

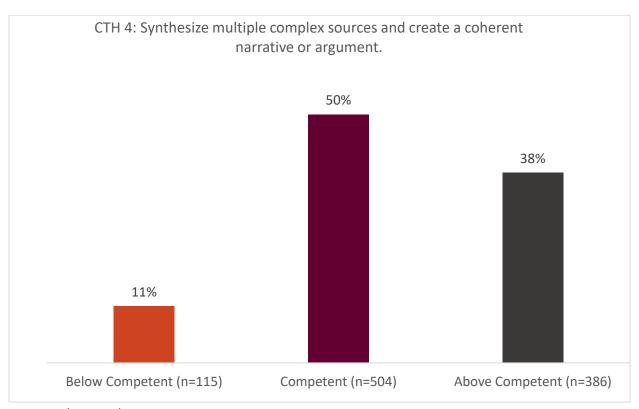


Figure 4. (n=1,005)