Courses or course sequences addressing Critical Thinking in the Humanities (CTH) must meet a majority of the student learning outcomes (SLOs). During the Fall 2019 semester, Virginia Tech offered 92 Pathways courses that included the Core Concept of CTH.

	Overall
Pathways Sections Offering CTH	201
Pathways Sections Reporting CTH Data ²	114 (57%)
Pathways Sections Included in Analyses ³	99 (49%)
Enrollment in Sections Offering CTH*	8,751
Enrollment in Sections Included in Analyses*	4,620 (53%)

^{*} Values include students who may be enrolled and/or assessed in multiple Pathways courses.

Table 1: Competency Levels per SLO for CTH

	Sections Students		Sections Students Perc		entage of Students	
	Included Included in in Analyses* Analyses	Below Competent	Competent	Above Competent		
SLO 1: Identify fundamental concepts of the humanities.	86	2,953	11% (n=323)	32% (<i>n</i> =934)	57% (<i>n</i> =1,696)	
SLO 2: Analyze texts and other created artifacts using theories and methods of the humanities.	85	3,094	9% (<i>n</i> =267)	35% (<i>n</i> =1,075)	57% (<i>n</i> =1,752)	
SLO 3: Interpret texts and other created artifacts within multiple historical, intellectual, and cultural contexts.	54	2,393	11% (n=258)	37% (n=892)	52% (<i>n</i> =1,243)	
SLO 4: Synthesize multiple complex sources and create a coherent narrative or argument.	68	1,955	9% (n=181)	42% (n=823)	49% (<i>n</i> =951)	

^{*} Includes sections required to report data for a specific outcome and additional sections reporting data.

¹ Pathways assessment data collection was suspended for Spring 2020 due to the COVID-19 pandemic. Consequently, only data from the Fall 2019 semester are included in this report.

² Thirteen sections (11%) were missing data for one or more required SLOs; 101 (89%) sections provided complete data.

³ Data from 87 sections (76%) were fully included; 12 sections (11%) were partially included; 15 (13%) sections were excluded.

SLO 1: Identify fundamental concepts of the humanities.

	Sections Required to Report Data for SLO 1	Additional CTH Sections Reporting Data for SLO 1	Total Sections Included in Analyses of SLO 1
Pathways Sections Offering SLO 1	182	2	184
Pathways Sections Reporting Data	101	2	103
	(55%)	(100%)	(56%)
Pathways Sections Included in Analyses	84*	2	86
	(46%)	(100%)	(47%)
Enrollment in Sections Offering CTH 1**	8,068	46	8,114
Students Included in Analyses**	2,908	45	2,953
	(36%)	(98%)	(36%)

^{*} Data from 17 sections were excluded.

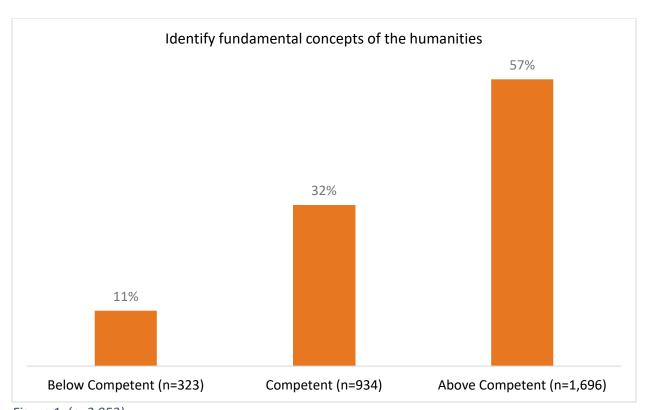


Figure 1. (n=2,953)

^{**} Values include students who may be enrolled and/or assessed in multiple Pathways courses.

SLO 2: Analyze texts and other created artifacts using theories and methods of the humanities.

	Sections Required to Report Data for SLO 2	Additional CTH Sections Reporting Data for SLO 2	Total Sections Included in Analyses of SLO 2
Pathways Sections Offering SLO 2	186	2	188
Pathways Sections Reporting Data	98	2	100
	(53%)	(100%)	(53%)
Pathways Sections Included in Analyses	83*	2	85
	(45%)	(100%)	(45%)
Enrollment in Sections Offering CTH 2**	8,003	172	8,175
Students Included in Analyses**	2,922	172	3,094
	(37%)	(100%)	(38%)

^{*} Data from 15 sections were excluded.

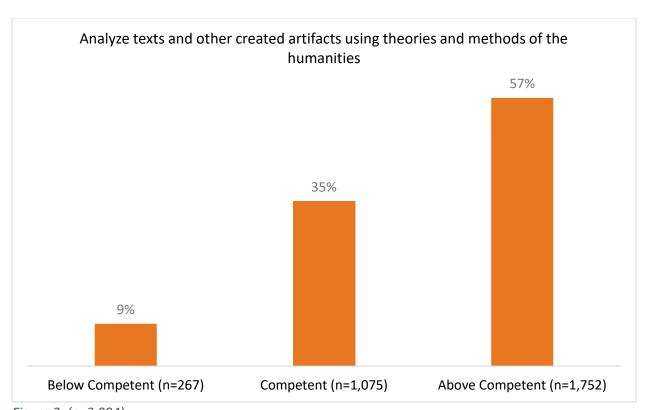


Figure 2. (n=3,094)

^{**} Values include students who may be enrolled and/or assessed in multiple Pathways courses.

SLO 3: Interpret texts and other created artifacts within multiple historical, intellectual, and cultural contexts.

	Sections Required to Report Data for SLO 3	Additional CTH Sections Reporting Data for SLO 3	Total Sections Included in Analyses of SLO 3
Pathways Sections Offering SLO 3	113	2	115
Pathways Sections Reporting Data	65	2	67
	(58%)	(100%)	(59%)
Pathways Sections Included in Analyses	51*	2	53
	(45%)	(100%)	(46%)
Enrollment in Sections Offering CTH 3**	6,264	104	6,368
Students Included in Analyses**	2,292	101	2,393
	(37%)	(97%)	(38%)

^{*} Data from 14 sections were excluded.

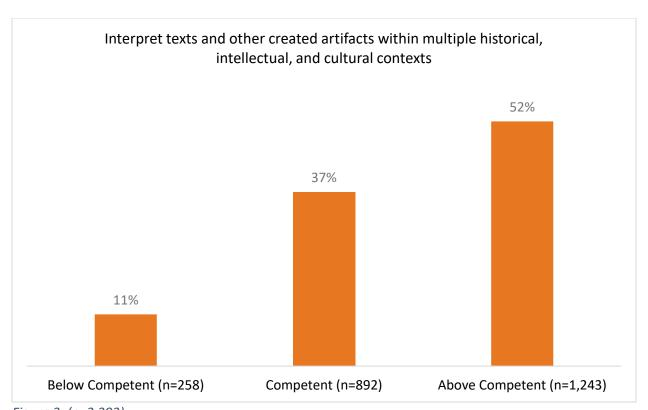


Figure 3. (n=2,393)

^{**} Values include students who may be enrolled and/or assessed in multiple Pathways courses.

SLO 4: Synthesize multiple complex sources and create a coherent narrative or argument.

	Sections Required to Report Data for SLO 4	Additional CTH Sections Reporting Data for SLO 4	Total Sections Included in Analyses of SLO 4
Pathways Sections Offering SLO 4	139	8	147
Pathways Sections Reporting Data	69	8	77
	(50%)	(100%)	(52%)
Pathways Sections Included in Analyses	60*	8	68
	(43%)	(100%)	(46%)
Enrollment in Sections Offering CTH 4**	4,628	306	4,934
Students Included in Analyses**	1,715	240	1,955
	(37%)	(78%)	(40%)

^{*} Data from 9 sections were excluded.

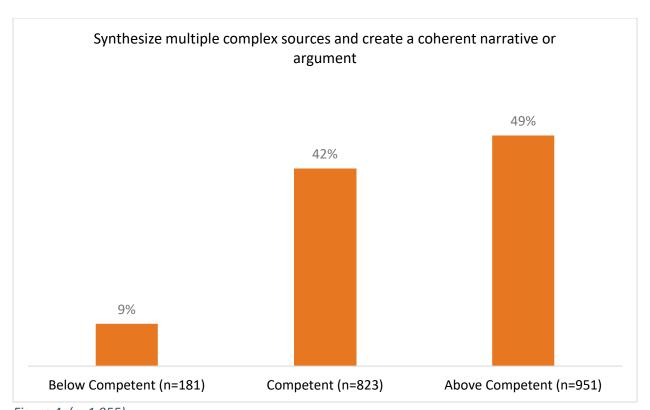


Figure 4. (n=1,955)

^{**} Values include students who may be enrolled and/or assessed in multiple Pathways courses.